# MULTRON

#### Breeching Inlet Model DC 707 & DC 708



### The Breeching Inlets are manufactured under strict Quality Management System to ISO 9001 : 2015

## FEATURES

- Robust Construction
- Reliable Performance with Minimum Maintenance
- Made of corrosion free material
- Installation & Commissioning to BS 5306 Part 1
- In compliance to BS 5041 Part : 1975 Standards






## TECHNICAL SPECIFICATIONS

Model	Description	Flange Outlet Connection	Cast Body Material	Inlet Connection	Approx. Weight
DC 707	2-Way Breeching Inlet	Ø4" Flange to Table E, BS 10	Ductile Iron	Ø2½ BS336 Male Instantaneous	12.5 kg
DC 708	4-Way Breeching Inlet	Ø6" Flange to Table E, BS 10		Material :- Copper Alloy to BS 1400	34.0 kg
Working Pressure : 15 bar			Test Pressure : 20 bar		

# **TYPICAL DIMENSION**



2-Way Breeching Inlet Model : DC 707




4-Way Breeching Inlet Model : DC 708

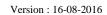
## **Multron Systems Pte Ltd**

217 Kallang Bahru, Multron Building, Singapore 339 347

€395 6868
€395 6869



Due to constant improvement in our products, we reserved the right to modify or withdraw any product or service without prior notice.



S

R